Q2 2023

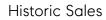
Tewksbury Township Market Report

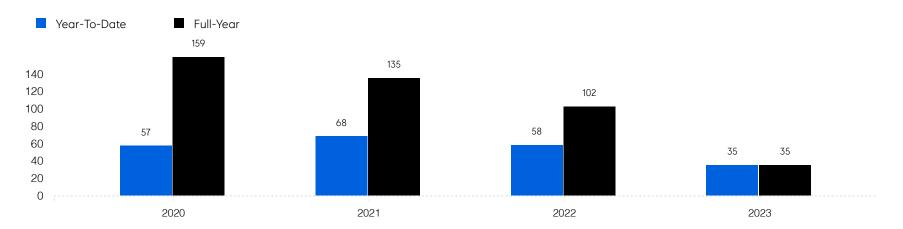


Tewksbury Township

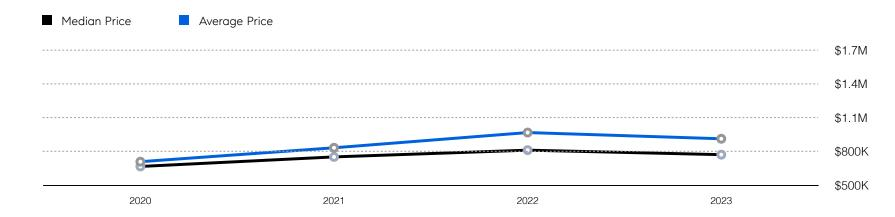
		YTD 2022	YTD 2023	% Change
Single-Family	# OF SALES	55	33	-40.0%
	SALES VOLUME	\$58,316,899	\$30,572,415	-47.6%
	MEDIAN PRICE	\$935,000	\$770,000	-17.6%
	AVERAGE PRICE	\$1,060,307	\$926,437	-12.6%
	AVERAGE DOM	74	72	-2.7%
	# OF CONTRACTS	57	33	-42.1%
	# NEW LISTINGS	86	43	-50.0%
Condo/Co-op/Townhouse	# OF SALES	3	2	-33.3%
	SALES VOLUME	\$2,003,000	\$1,325,800	-33.8%
	MEDIAN PRICE	\$725,000	\$662,900	-8.6%
	AVERAGE PRICE	\$667,667	\$662,900	-0.7%
	AVERAGE DOM	16	16	0.0%
	# OF CONTRACTS	5	2	-60.0%
	# NEW LISTINGS	10	6	-40.0%

Tewksbury Township





Historic Sales Prices



COMPASS

Source: Garden State MLS, 01/01/2021 to 06/30/2023 Source: NJMLS, 01/01/2021 to 06/30/2023 Source: Hudson MLS, 01/01/2021 to 06/30/2023

Compass is a licensed real estate broker and abides by Equal Housing Opportunity laws. All material presented herein is intended for informational purposes only. Information is compiled from sources deemed reliable but is subject to errors, omissions, changes in price, condition, sale, or withdrawal without notice. No statement is made as to the accuracy of any description. All measurements and square footages are approximate. This is not intended to solicit property already listed. Nothing herein shall be construed as legal, accounting or other professional advice outside the realm of real estate brokerage.